

### LAURA-O

~40° x 12° oval beam optimized for CREE XP-E. Assembly with black holder and installation tape.

### **TECHNICAL SPECIFICATIONS:**

Dimensions 21.6 mm Height 13.1 mm Fastening tape

ROHS compliant yes 1



### **MATERIAL SPECIFICATIONS:**

Component Type Material Colour Finish

LAURA-O Single lens PMMA
LAURA-HLD-XP-BLK Holder PC
ROSE-TAPE Tape PU tape

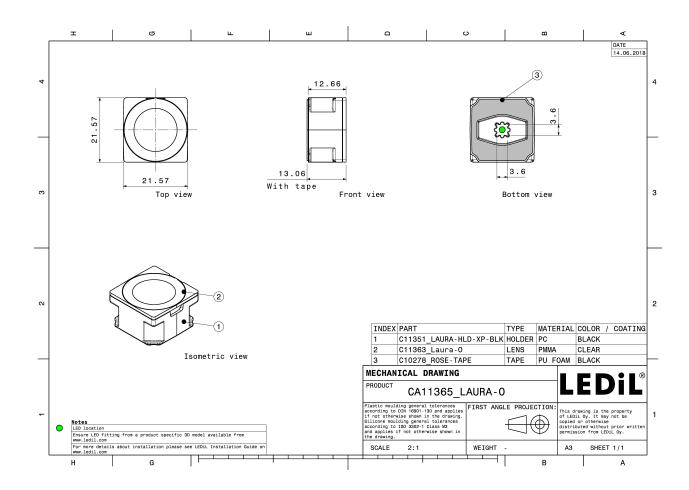
### **ORDERING INFORMATION:**

Component Qty in box MOQ MPQ Box weight (kg)

CA11365\_LAURA-O Single lens 1440 360 180 7.6

» Box size:





### PHOTOMETRIC DATA (MEASURED):

### CREE 💠

 LED
 XP-E

 FWHM
 13.0 + 40.0°

 Efficiency
 91 %

 Peak intensity
 4.100 cd/lm

 LEDs/each optic
 1

Light colour White Required components:

### CREE 🕏

 LED
 XP-E2

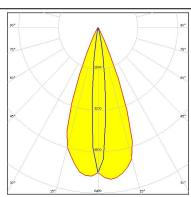
 FWHM
 40.0 + 12.0°

 Efficiency
 87 %

 Peak intensity
 5.700 cd/lm

LEDs/each optic 1 Light colour White Required components:





### CREE ÷

 LED
 XP-G

 FWHM
 36.0 + 13.0°

 Efficiency
 91 %

 Peak intensity
 4.100 cd/lm

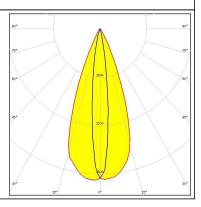
LEDs/each optic 1
Light colour White
Required components:

### CREE 🕏

LED XP-G2
FWHM 39.0 + 14.0°
Efficiency 87 %
Peak intensity 4.900 cd/lm

LEDs/each optic 1
Light colour White
Required components:







### PHOTOMETRIC DATA (MEASURED):





### PHOTOMETRIC DATA (SIMULATED):

CREE 💠

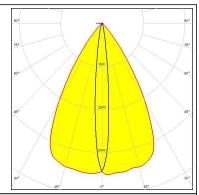
 LED
 XD16

 FWHM
 64.0 + 10.0°

 Efficiency
 79 %

 Peak intensity
 2.820 cd/lm

LEDs/each optic 1
Light colour White
Required components:



SEOUL SEMICONDUCTOR

LED Z5

FWHM 12.0 + 36.0°

Efficiency %
Peak intensity cd/lm

LEDs/each optic 1
Light colour White
Required components:



### **GENERAL INFORMATION:**

NOTE: The typical beam angle will be changed by different color, chip size and chip position tolerance. The typical total beam angle is the full angle measured where the luminous intensity is half of the peak value.

#### **MATERIALS:**

As part of our continuous research and improvement processes, and to ensure the best possible quality and availability of our products, LEDiL reserves the right to change material grades without notice.

### PRODUCT DATA USER AGREEMENT AND DISCLAIMER:

The measured data in the provided downloadable LEDiL Product Datasheets and Mechanical 2D-Drawings is rounded and provided as reference for planning. LEDiL Oy's optical specifications have been verified by conducting performance testing of the products in accordance with the company's quality system. The reported data are averaged results of multiple measurements with typical variation. LEDiL Oy reserves the right to without prior notification make changes and improvements to its products.

LEDiL Oy assumes neither warranty, nor guarantee nor any other liability of any kind for the contents and correctness of the provided data. The provided data has been generated with highest diligence but the provided data may in reality not represent the complete possible variation range of all intrinsic parameters. Therefore, in certain cases a deviation from the provided data could occur.

LEDiL Oy reserves the right to undertake technical changes of its products without further notification which could lead to changes in the provided data. LEDiL Oy assumes no liability of any kind for the possible deviation from any provided data or any other damage resulting from the usage of the provided data.

The user agrees to this disclaimer and user agreement with the download or usage of the provided files.

#### **LEDIL Oy**

Joensuunkatu 13 FI-24240 SALO Finland

#### LEDiL Inc.

228 West Page Street Suite D Sycamore IL 60178 USA

# Local sales and technical support

www.ledil.com/ where\_to\_buy

#### **Shipping locations**

Salo, Finland Hong Kong, China

#### **Distribution Partners**

www.ledil.com/ where\_to\_buy