

MOLLY-S

~25° spot beam

SPECIFICATION:

Dimensions Ø 69.8
Height 24.8 mm
ROHS compliant yes ①



MATERIALS:

ComponentTypeMaterialColourFinishLength (mm)MOLLY-SSingle lensPMMAclear

ORDERING INFORMATION:

Component

C15800_MOLLY-S

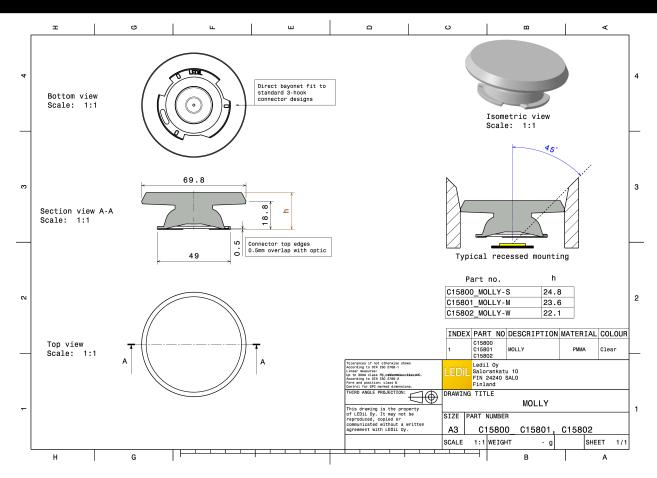
» Box size: 480 x 280 x 300 mm

Qty in box	MOQ	MPQ	Box weight (kg)
198	36	18	9.7

Published: 03/05/2018



PRODUCT DATASHEET C15800_MOLLY-S

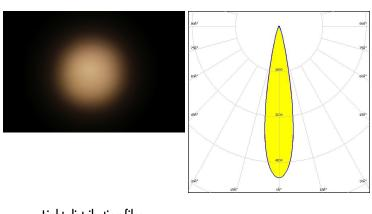


See also our general installation guide: www.ledil.com/installation_guide





LED V11 HD Gen 8
FWHM / FWTM 21.0° / 36.0°
Efficiency 91 %
Peak intensity 5.4 cd/lm
LEDs/each optic 1
Light colour/type White
Required components:
Bender Wirth: 633d 3Hook

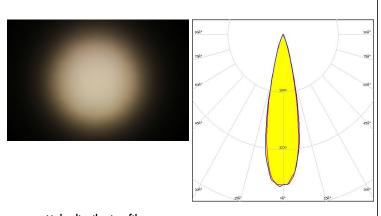


Light distribution files

bridgelux.

LED Vero SE 13
FWHM / FWTM 23.0° / 40.0°
Efficiency 90 %
Peak intensity 4.2 cd/lm
LEDs/each optic 1
Light colour/type White
Required components:

C16402_CLAMP-VEROSE-13-18

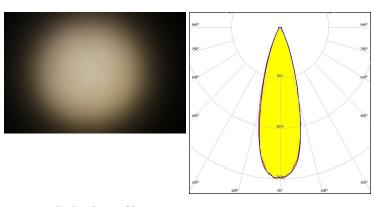


Light distribution files

bridgelux.

LED Vero SE 18
FWHM / FWTM 31.0° / 54.0°
Efficiency 88 %
Peak intensity 2.4 cd/lm
LEDs/each optic 1
Light colour/type White
Required components:

C16402_CLAMP-VEROSE-13-18



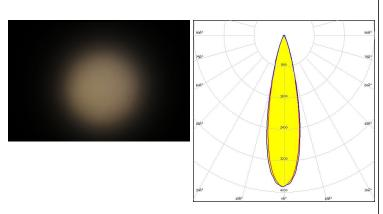
Light distribution files



CITIZEN

LED CLL03x/CLU03x
FWHM / FWTM 23.0° / 42.0°
Efficiency 87 %
Peak intensity 3.9 cd/lm
LEDs/each optic 1
Light colour/type White
Required components:

C13658_CLAMP-VERO13-18 Bender Wirth: 433 Typ L1

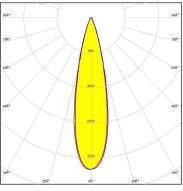


Light distribution files

CITIZEN

LED CLL03x/CLU03x
FWHM / FWTM 24.0° / 45.0°
Efficiency 88 %
Peak intensity 3.5 cd/lm
LEDs/each optic 1
Light colour/type White
Required components:
C16791_CLAMP-Z45-A

TE Connectivity: 2325807-3

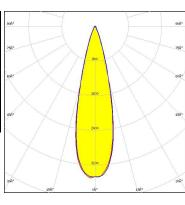


Light distribution files



LED CMA1840
FWHM / FWTM 26.0° / 44.0°
Efficiency 91 %
Peak intensity 3.5 cd/lm
LEDs/each optic 1
Light colour/type White
Required components:
C14123_CLAMP-CXA15-18





Light distribution files



CREE +

 LED
 CMA2550

 FWHM / FWTM
 32.0° / 56.0°

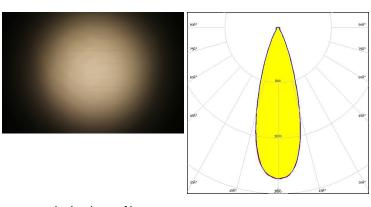
 Efficiency
 89 %

 Peak intensity
 2.2 cd/lm

 LEDs/each optic
 1

 Light colour/type
 White

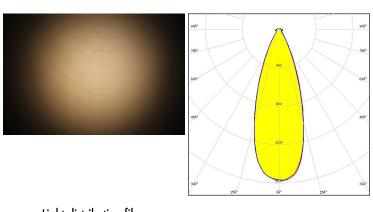
 Required components:
 C14036_CLAMP_CXA25-30



Light distribution files

CREE -

LED CMA3090
FWHM / FWTM 37.0° / 64.0°
Efficiency 86 %
Peak intensity 1.6 cd/lm
LEDs/each optic 1
Light colour/type White
Required components:
C14036_CLAMP_CXA25-30

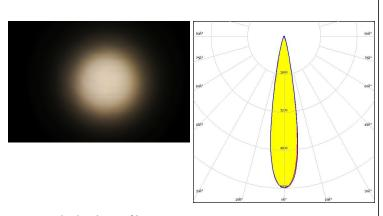


Light distribution files

CREE -

LED CMT14xx
FWHM / FWTM 19.0° / 32.0°
Efficiency 90 %
Peak intensity 6.4 cd/lm
LEDs/each optic 1
Light colour/type White
Required components:

C13658_CLAMP-VERO13-18 Bender Wirth: 434 Typ L1



Light distribution files



CREE -

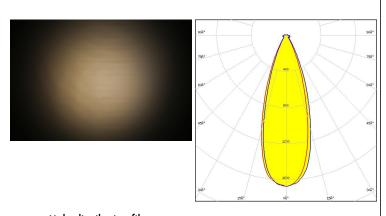
LED CMT19xx
FWHM / FWTM 26.0° / 44.0°
Efficiency 90 %
Peak intensity 3.5 cd/lm
LEDs/each optic 1
Light colour/type White
Required components:
C13658_CLAMP-VERO13-18
Bender Wirth: 477 Typ L1

79ft 500 5

Light distribution files

CREE \$

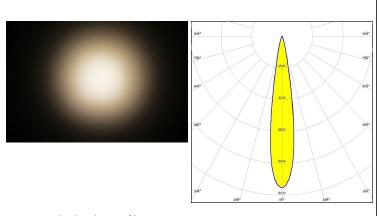
LED CMT28xx
FWHM / FWTM 35.0° / 61.0°
Efficiency 85 %
Peak intensity 1.7 cd/lm
LEDs/each optic 1
Light colour/type White
Required components:
C13584_CLAMP-VERO29
Bender Wirth: 471 Typ L3



Light distribution files

CREE -

LED CXA/B 15xx
FWHM / FWTM 17.0° / 30.0°
Efficiency 91 %
Peak intensity 7.6 cd/lm
LEDs/each optic 1
Light colour/type White
Required components:
C14123_CLAMP-CXA15-18



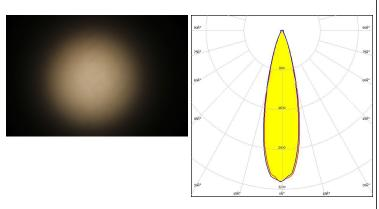
Light distribution files



inventronics

LED PrevaLED Core G7 L15 H1

FWHM / FWTM 26.0° / 48.0°
Efficiency 89 %
Peak intensity 3.1 cd/lm
LEDs/each optic 1
Light colour/type White
Required components:
C16685_CLAMP-PRV-A



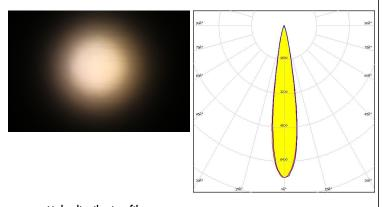
Light distribution files



LED LUXEON CoB 1204HD

FWHM / FWTM 18.0° / 31.0°
Efficiency 89 %
Peak intensity 7.1 cd/lm
LEDs/each optic 1
Light colour/type White
Required components:

TE Connectivity: 2213382-2 + OPTIC CLIP Z50 TYPE1 2213194-1



Light distribution files

PHILIPS

LED Fortimo SLM L13 CoB

FWHM / FWTM 24.0° / 42.0°
Efficiency 89 %
Peak intensity 3.9 cd/lm
LEDs/each optic 1
Light colour/type White

Required components: TE Connectivity: 2213130-2 + OPTIC CLIP Z50 TYPE1 2213194-1



Light distribution files



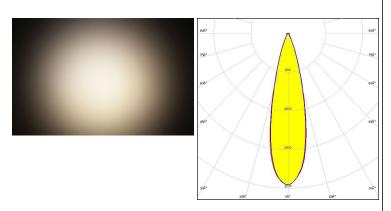
PHILIPS

Required components:

LED Fortimo SLM L15 + SLM holder

FWHM / FWTM 26.0° / 47.0°
Efficiency 88 %
Peak intensity 3.1 cd/lm
LEDs/each optic 1
Light colour/type White

TE Connectivity: OPTIC CLIP Z50 TYPE1 2213194-1



Light distribution files

PHILIPS

LED Fortimo SLM L15 CoB

 FWHM / FWTM
 27.0° / 47.0°

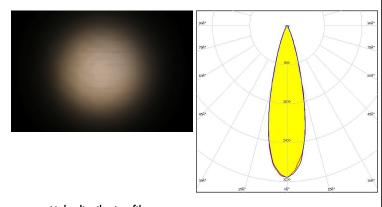
 Efficiency
 88 %

 Peak intensity
 3.1 cd/lm

 LEDs/each optic
 1

Light colour/type White Required components:

TE Connectivity: 2213130-2 + OPTIC CLIP Z50 TYPE1 2213194-1



Light distribution files

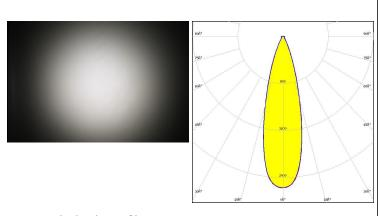
XICATO

LED XTM - 19mm LES FWHM / FWTM 28.0° / 52.0°

Efficiency 89 %
Peak intensity 2.6 cd/lm
LEDs/each optic 1
Light colour/type White

Required components:

C16491_XTM-ADAPTER-50-A



Light distribution files



OPTICAL RESULTS (SIMULATED):

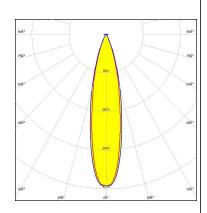


LED V9 HD Gen7
FWHM / FWTM 16.0° / 26.0°
Efficiency 91 %
Peak intensity 10.8 cd/lm
LEDs/each optic 1
Light colour/type White

Required components:

C13658_CLAMP-VERO13-18

Bender Wirth: 496 Typ L1



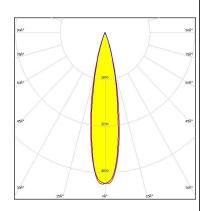
Light distribution files

bridgelux.

LED VERO13
FWHM / FWTM 21.0° / 39.0°
Efficiency 90 %
Peak intensity 5.2 cd/lm
LEDs/each optic 1
Light colour/type White

Required components:

C13658_CLAMP-VERO13-18



Light distribution files

CITIZEN

LED CLL02x/CLU02x (LES10)

FWHM / FWTM 16.0° / 30.0°
Efficiency 87 %
Peak intensity 8.8 cd/lm
LEDs/each optic 1
Light colour/type White

Required components:

C13658_CLAMP-VERO13-18

Light distribution files

Bender Wirth: 434 Typ L1



OPTICAL RESULTS (SIMULATED):

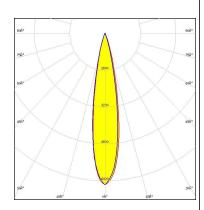
CREE +

LED CXA/B 1816 & CXA/B 1820 & CXA 1850

FWHM / FWTM 19.0° / 34.0°
Efficiency 89 %
Peak intensity 6.5 cd/lm
LEDs/each optic 1
Light colour/type White

Required components:

C14123_CLAMP-CXA15-18



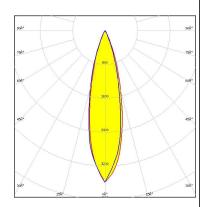
Light distribution files

CREE \$

LED CXA/B 25xx
FWHM / FWTM 25.0° / 47.0°
Efficiency 85 %
Peak intensity 3.5 cd/lm
LEDs/each optic 1
Light colour/type White

Required components:

C14036_CLAMP_CXA25-30



Light distribution files

MILEDS

LED LUXEON CoB 1205HD

FWHM / FWTM 19.0° / 33.0°
Efficiency 86 %
Peak intensity 6.8 cd/lm
LEDs/each optic 1
Light colour/type White
Required components:

C13658_CLAMP-VERO13-18

C13036_CLAWF-VERO13-16

Light distribution files

Bender Wirth: 480 Typ L1



OPTICAL RESULTS (SIMULATED):



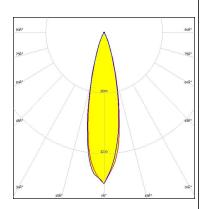
LED LUXEON CoB 1208

FWHM / FWTM 24.0° / 44.0°
Efficiency 87 %
Peak intensity 4 cd/lm
LEDs/each optic 1
Light colour/type White

Required components:

Bender Wirth: 632a 3Hook

Light distribution files



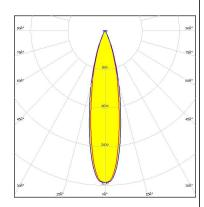
LUMINUS

LED CTM-18 (Tunable White)

FWHM / FWTM 23.0° / 47.0°
Efficiency 78 %
Peak intensity 3.1 cd/lm
LEDs/each optic 1
Light colour/type White

Required components:

C13658_CLAMP-VERO13-18



Light distribution files

Published: 03/05/2018



PRODUCT DATASHEET C15800_MOLLY-S

GENERAL INFORMATION:

NOTE: The typical beam angle will be changed by different color, chip size and chip position tolerance. The typical total beam angle is the full angle measured where the luminous intensity is half of the peak value.

Due to use of high power COB's with this product, special attention to proper thermal design is highly recommended. LEDiL has no liability for direct, indirect or consecutive damages arising from the LEDiL products being used outside of the recommended temperature range.

MATERIALS:

As part of our continuous research and improvement processes, and to ensure the best possible quality and availability of our products, LEDiL reserves the right to change material grades without notice.

PRODUCT DATA USER AGREEMENT AND DISCLAIMER:

The measured data in the provided downloadable LEDiL Product Datasheets and Mechanical 2D-Drawings is rounded and provided as reference for planning. LEDiL Oy's optical specifications have been verified by conducting performance testing of the products in accordance with the company's quality system. The reported data are averaged results of multiple measurements with typical variation. LEDiL Oy reserves the right to without prior notification make changes and improvements to its products.

LEDiL Oy assumes neither warranty, nor guarantee nor any other liability of any kind for the contents and correctness of the provided data. The provided data has been generated with highest diligence but the provided data may in reality not represent the complete possible variation range of all intrinsic parameters. Therefore, in certain cases a deviation from the provided data could occur.

LEDiL Oy reserves the right to undertake technical changes of its products without further notification which could lead to changes in the provided data. LEDiL Oy assumes no liability of any kind for the possible deviation from any provided data or any other damage resulting from the usage of the provided data.

The user agrees to this disclaimer and user agreement with the download or usage of the provided files.

LEDIL Oy

Joensuunkatu 7 FI-24240 SALO Finland

LEDiL Inc.

228 West Page Street Suite D Sycamore IL 60178 USA

Ledil Optics Technology (Shenzhen) Co., Ltd.

405 , Block B Casic Motor Building Shenzhen 518057 P.R.CHINA

Local sales and technical support

www.ledil.com/ where_to_buy

Shipping locations

Poznan, Poland Hong Kong, China

Distribution Partners

12/12

www.ledil.com/ where_to_buy