

PRODUCT FAMILY DATASHEET ADELIA-50


ADELIA

Premium aluminum reflectors in three different sizes with sensational light quality and stunning high-quality aesthetics for any track- or downlight luminaires.

ADELIA reflectors are premium aluminium reflectors that combine stunning high-quality aesthetics with premium light quality. They come in four most common sizes and in beam angles from spot to extra wide. With a wide range of compatible connectors and LEDiL original accessories, they take any track and downlight concept in retail and indoor architectural applications to new heights.

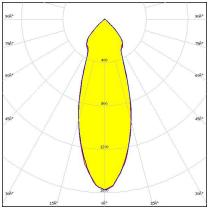
ADELIA-50

Ø50 mm variant optimized for COBs with 10 mm LES size



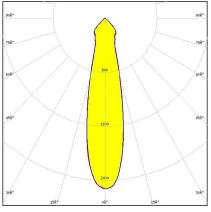
PRODUCTS:

C18317_ADELIA-50-W



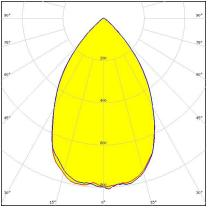
Dimensions: 49.8 mm x 49.8 mm Height: 17.98 mm ~36° wide beam

C18316_ADELIA-50-M



Dimensions: 49.8 mm x 49.8 mm Height: 17.98 mm ~24° medium beam

C18987_ADELIA-50-WW2

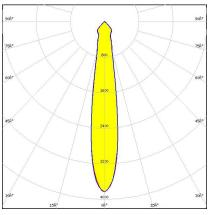


Dimensions: 49.8 mm x 49.8 mm Height: 17.98 mm ~65° wide beam



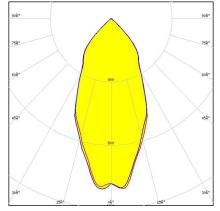
PRODUCTS:

C18294_ADELIA-50-S



Dimensions: 49.8 mm x 49.8 mm Height: 17.98 mm ~15° spot beam

C18655_ADELIA-50-WW



Dimensions: 49.8 mm x 49.8 mm Height: 17.98 mm ~55° wide beam

PRODUCT FAMILY DATASHEET

ADELIA-50



PRODUCT FAMILY DATASHEET ADELIA-50

GENERAL INFORMATION:

NOTE: The typical beam angle will be changed by different color, chip size and chip position tolerance. The typical total beam angle is the full angle measured where the luminous intensity is half of the peak value.

MATERIALS:

As part of our continuous research and improvement processes, and to ensure the best possible quality and availability of our products, LEDiL reserves the right to change material grades without notice.

PRODUCT DATA USER AGREEMENT AND DISCLAIMER:

The measured data in the provided downloadable LEDiL Product Datasheets and Mechanical 2D-Drawings is rounded and provided as reference for planning. LEDiL Oy's optical specifications have been verified by conducting performance testing of the products in accordance with the company's quality system. The reported data are averaged results of multiple measurements with typical variation. LEDiL Oy reserves the right to without prior notification make changes and improvements to its products.

LEDiL Oy assumes neither warranty, nor guarantee nor any other liability of any kind for the contents and correctness of the provided data. The provided data has been generated with highest diligence but the provided data may in reality not represent the complete possible variation range of all intrinsic parameters. Therefore, in certain cases a deviation from the provided data could occur.

LEDiL Oy reserves the right to undertake technical changes of its products without further notification which could lead to changes in the provided data. LEDiL Oy assumes no liability of any kind for the possible deviation from any provided data or any other damage resulting from the usage of the provided data.

The user agrees to this disclaimer and user agreement with the download or usage of the provided files.

LEDiL Oy

Joensuunkatu 7 FI-24100 SALO Finland

LEDiL Inc.

228 West Page Street Suite D Sycamore IL 60178 USA

Ledil Optics Technology

(Shenzhen) Co., Ltd. # 405 , Block B Casic Motor Building Shenzhen 518057 P.R.CHINA

Local sales and technical support

www.ledil.com/ where_to_buy

Shipping locations Poznan, Poland Hong Kong, China

Distribution Partners www.ledil.com/ where_to_buy