

### **BOOM-W**

~55° wide beam. Assembly with 0.4 mm thick installation tape.

#### **SPECIFICATION:**

Dimensions	Ø 22.2 mm
Height	13.7 mm
Fastening	tape
ROHS compliant	yes 🕕



#### **MATERIALS:**

Component	Туре	Material	Colour	Finish	Length
BOOM-MC-W	Reflector	PC	metal		22.2
TINA-TAPE3	Tape	Acrylic foam	black		16.0

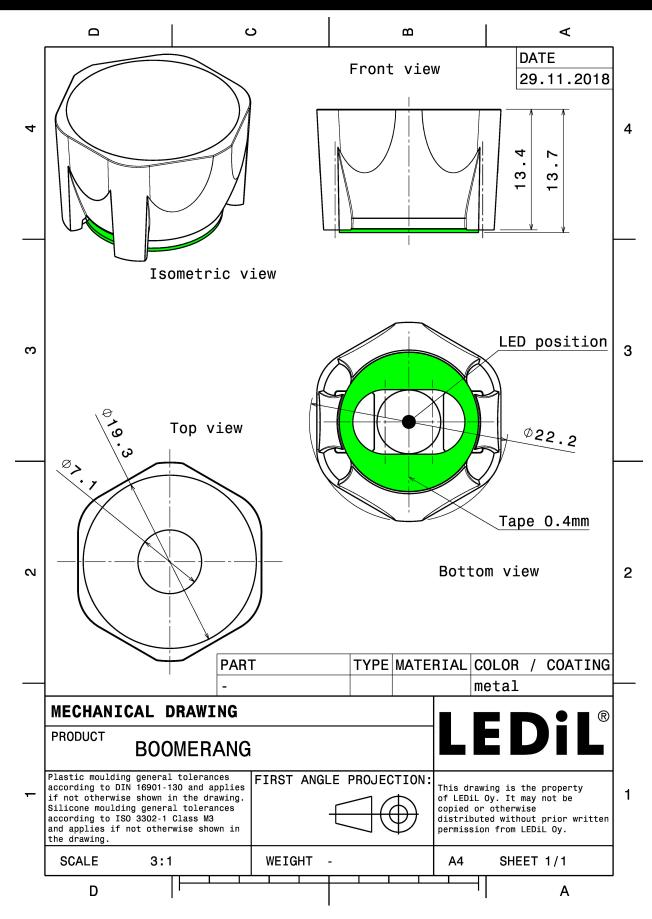
#### **ORDERING INFORMATION:**

» Box size: 480 x 280 x 300 mm

Component		Qty in box	MOQ	MPQ	Box weight (kg)
CA10929_BOOM-W	Reflector	1680	336	112	4.4

Published: 15/12/2020





See also our general installation guide: www.ledil.com/installation\_guide



## **OPTICAL RESULTS (MEASURED):**

## CREE \$

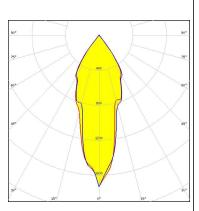
LED MC-E

FWHM / FWTM 54.0° / 80.0°

Efficiency %

Peak intensity 1.2 cd/lm LEDs/each optic 1

Light colour/type White Required components:



Light distribution files

# CREE &

LED XR-E

FWHM / FWTM 56.0° / 77.0°

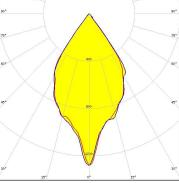
Efficiency 91 %

Peak intensity 1.3 cd/lm

LEDs/each optic 1

Light colour/type White Required components:





Light distribution files

Published: 15/12/2020

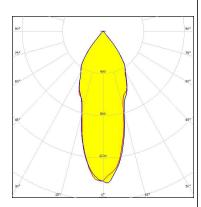


## **OPTICAL RESULTS (SIMULATED):**



LED XHP35.2 HD FWHM / FWTM 33.0° / 80.0° Efficiency 85 % Peak intensity 1.4 cd/lm LEDs/each optic White Light colour/type

Required components:



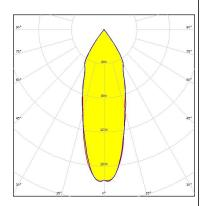
Light distribution files



LED LUXEON 5050 Round LES

FWHM / FWTM 34.0° / 74.0° Efficiency 88 % Peak intensity 1.8 cd/lm LEDs/each optic 1 Light colour/type White

Required components:



Light distribution files

Published: 15/12/2020



## PRODUCT DATASHEET CA10929\_BOOM-W

#### **GENERAL INFORMATION:**

NOTE: The typical beam angle will be changed by different color, chip size and chip position tolerance. The typical total beam angle is the full angle measured where the luminous intensity is half of the peak value.

#### **MATERIALS:**

As part of our continuous research and improvement processes, and to ensure the best possible quality and availability of our products, LEDiL reserves the right to change material grades without notice.

#### PRODUCT DATA USER AGREEMENT AND DISCLAIMER:

The measured data in the provided downloadable LEDiL Product Datasheets and Mechanical 2D-Drawings is rounded and provided as reference for planning. LEDiL Oy's optical specifications have been verified by conducting performance testing of the products in accordance with the company's quality system. The reported data are averaged results of multiple measurements with typical variation. LEDiL Oy reserves the right to without prior notification make changes and improvements to its products.

LEDiL Oy assumes neither warranty, nor guarantee nor any other liability of any kind for the contents and correctness of the provided data. The provided data has been generated with highest diligence but the provided data may in reality not represent the complete possible variation range of all intrinsic parameters. Therefore, in certain cases a deviation from the provided data could occur.

LEDiL Oy reserves the right to undertake technical changes of its products without further notification which could lead to changes in the provided data. LEDiL Oy assumes no liability of any kind for the possible deviation from any provided data or any other damage resulting from the usage of the provided data.

The user agrees to this disclaimer and user agreement with the download or usage of the provided files.

#### **LEDIL Oy**

Joensuunkatu 13 FI-24240 SALO Finland

#### LEDiL Inc.

228 West Page Street Suite D Sycamore IL 60178 USA

# Ledil Optics Technology (Shenzhen) Co., Ltd.

# 405 , Block B Casic Motor Building Shenzhen 518057 P.R.CHINA

# Local sales and technical support

www.ledil.com/ where\_to\_buy

#### **Shipping locations**

Poznan, Poland Hong Kong, China

#### **Distribution Partners**

www.ledil.com/ where\_to\_buy