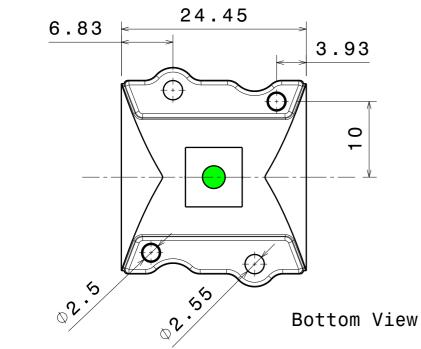
	т	U	<u> </u>	ш	Ω	U
--	---	---	----------	---	---	---

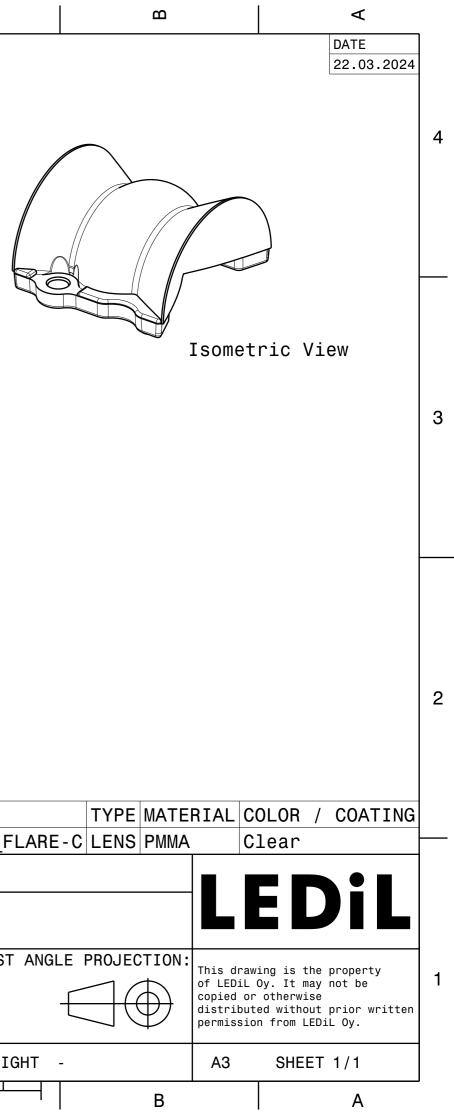


4

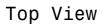
က

 \sim

-



 \bigcirc 29 Œ



LED location Ensure LED fitting from a product specific 3D model available from www.ledil.com For more details about installation please see LEDiL Installation Guide on www.ledil.com	PCB or heatsink	level.							
www.ledil.com For more details about installation please see LEDiL Installation Guide on	LED location								
		ing from a product speci	fic 3D mo	del av	ailabl	Le from	n		
		s about installation plea	ase see L	EDiL I	nstall	lation	Guide	on	
		•			•			·	<u> </u>

