

## PRODUCT FAMILY DATASHEET HB-2X2MXS

# HIGHBAY

Standardized modular product family designed for industrial lighting, but also suitable for wide range of other applications

HIGHBAY lenses are designed for DLC compliant high bay applications where the mounting height of the lighting fixtures is usally over ten meters. There are different lenses for different lighting situations and mounting heights generally the wider the beam the lower the luminaire can be mounted. LEDiL provides a wide assortment of high bay lenses in different shapes with a modular structure enabling wide compatibility and easy modification of luminaires. High bay lenses can also be used in other applications, such as indoor architectural and general lighting.

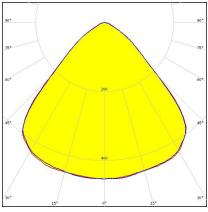


## HB-2X2MXS

90 x 90 mm ingress protected 2X2 silicone arrays for up to 7070 LED packages and 9 mm LES size COBs

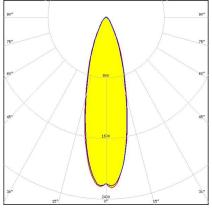
## **PRODUCTS:**

#### FP15897\_HB-2X2MXS-WWW



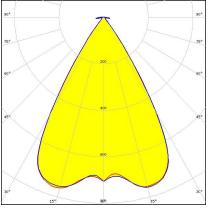
Dimensions: 90.0 mm x 90.0 mm Height: 11.50 mm ~85° wide beam

### FP16310\_HB-2X2MXS-M



Dimensions: 90.0 mm x 90.0 mm Height: 18.00 mm ~30° wide beam

#### FP15898\_HB-2X2MXS-WW



Dimensions: 90.0 mm x 90.0 mm Height: 16.50 mm ~55° wide beam



## PRODUCT FAMILY DATASHEET HB-2X2MXS

### **GENERAL INFORMATION:**

NOTE: The typical beam angle will be changed by different color, chip size and chip position tolerance. The typical total beam angle is the full angle measured where the luminous intensity is half of the peak value.

### **MATERIALS:**

As part of our continuous research and improvement processes, and to ensure the best possible quality and availability of our products, LEDiL reserves the right to change material grades without notice.

## PRODUCT DATA USER AGREEMENT AND DISCLAIMER:

The measured data in the provided downloadable LEDiL Product Datasheets and Mechanical 2D-Drawings is rounded and provided as reference for planning. LEDiL Oy's optical specifications have been verified by conducting performance testing of the products in accordance with the company's quality system. The reported data are averaged results of multiple measurements with typical variation. LEDiL Oy reserves the right to without prior notification make changes and improvements to its products.

LEDiL Oy assumes neither warranty, nor guarantee nor any other liability of any kind for the contents and correctness of the provided data. The provided data has been generated with highest diligence but the provided data may in reality not represent the complete possible variation range of all intrinsic parameters. Therefore, in certain cases a deviation from the provided data could occur.

LEDiL Oy reserves the right to undertake technical changes of its products without further notification which could lead to changes in the provided data. LEDiL Oy assumes no liability of any kind for the possible deviation from any provided data or any other damage resulting from the usage of the provided data.

The user agrees to this disclaimer and user agreement with the download or usage of the provided files.

#### LEDiL Oy

Joensuunkatu 7 FI-24100 SALO Finland

#### LEDiL Inc.

228 West Page Street Suite D Sycamore IL 60178 USA

## Ledil Optics Technology

(Shenzhen) Co., Ltd. # 405 , Block B Casic Motor Building Shenzhen 518057 P.R.CHINA

#### Local sales and technical support

www.ledil.com/ where\_to\_buy

#### Shipping locations Poznan, Poland Hong Kong, China

Distribution Partners www.ledil.com/ where\_to\_buy