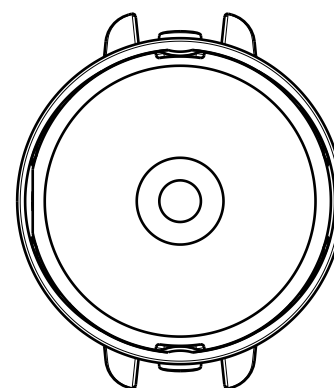
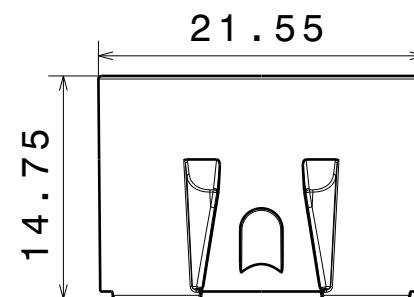
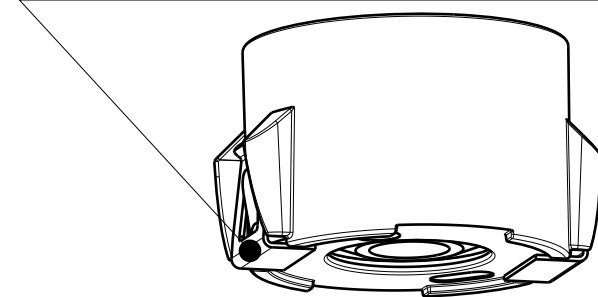


Bottom of solder clip underneath holder  
Opening of solder clip facing holder



## CP19453\_LEILA-Y-SC2-RS-WHT

## COMPONENTS

INDEX	PART	TYPE	COUNT	MATERIAL	COLOR / COATING
1	C18082_LEILA-Y-RS	LENS	1	PMMA	CLEAR
2	C19452 LEILA-Y-SC2-HLD-WHT	HOLDER	1	PC	WHITE

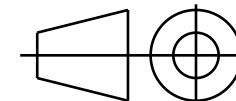
## MECHANICAL DRAWING

PRODUCT
---------

LEILA-Y-SC2-RS

Plastic moulding general tolerances according to DIN 16901-130 and applies if not otherwise shown in the drawing.  
Silicone moulding general tolerances according to ISO 3302-1 Class M3 and applies if not otherwise shown in the drawing.

FIRST ANGLE PROJECTION:
-------------------------



# LEDiL



This drawing is the property of LEDiL Oy. It may not be copied or otherwise distributed without prior written permission from LEDiL Oy.

SCALE 2:1

WEIGHT -

A3 SHEET 1 / 1

## Notes

- |   |   |
|---|---|
|  | PCB or heatsink level.  |
|  | LED location  |
|   | Ensure LED fitting from a product specific 3D model available from <a href="http://www.ledil.com">www.ledil.com</a>         |
|   | For more details about installation please see LEDiL Installation Guide on <a href="http://www.ledil.com">www.ledil.com</a> |