

PRODUCT DATASHEET CA16127_OLGA-S

OLGA-S

~11° spot beam. Assembly with holder and installation tape.

SPECIFICATION:

Dimensions	Ø 32.0
Height	19.1 mm
Fastening	tape, pin
ROHS compliant	yes 🛈



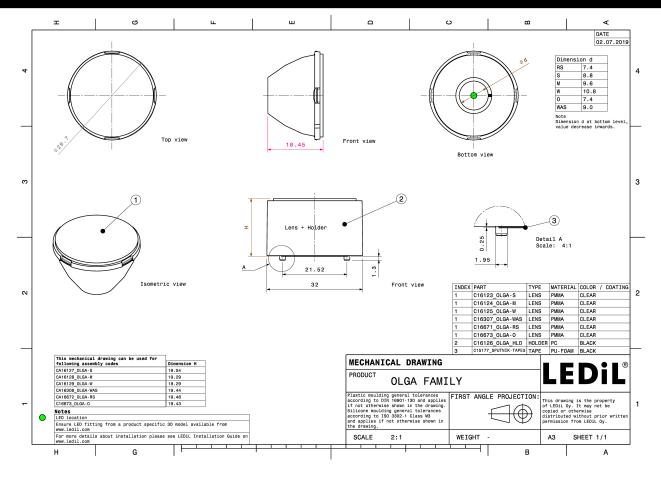
MATERIALS:

Component	Туре	Material	Colour	Finish	Length (mm)
OLGA-S	Single lens	PMMA	clear		
OLGA-HLD	Holder	PC	black		
SPUTNIK-TAPE3	Таре	Acrylic foam	tabplaeck		

ORDERING INFORMATION:

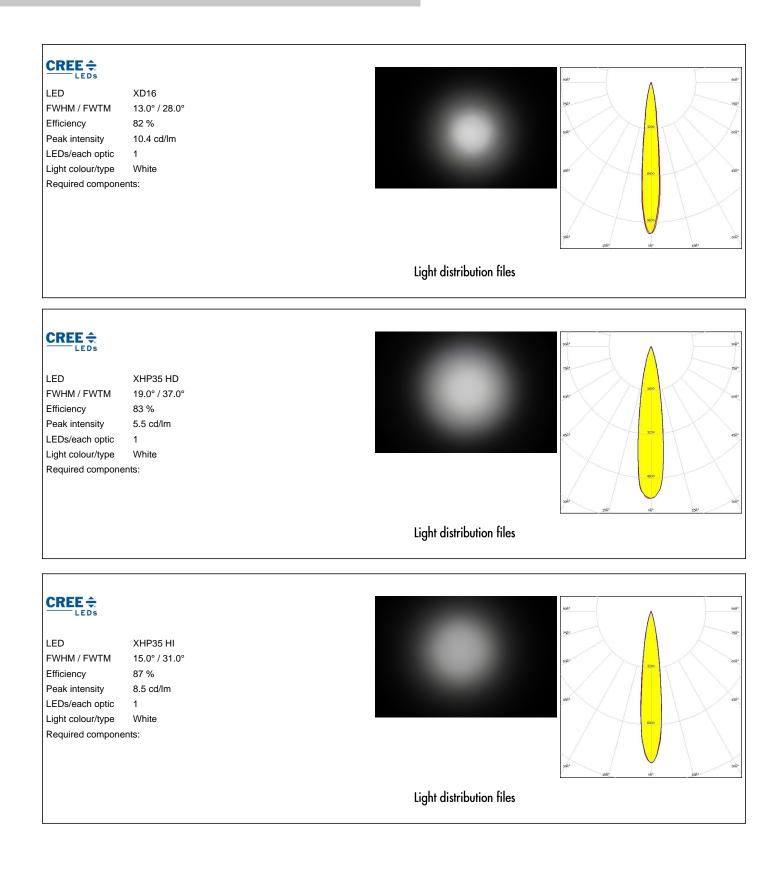
Component	Qty in box	MOQ	MPQ	Box weight (kg)
CA16127_OLGA-S	792	132	66	9.8
» Box size: 476 x 273 x 292 mm				

PRODUCT DATASHEET CA16127_OLGA-S




See also our general installation guide: <u>www.ledil.com/installation_guide</u>

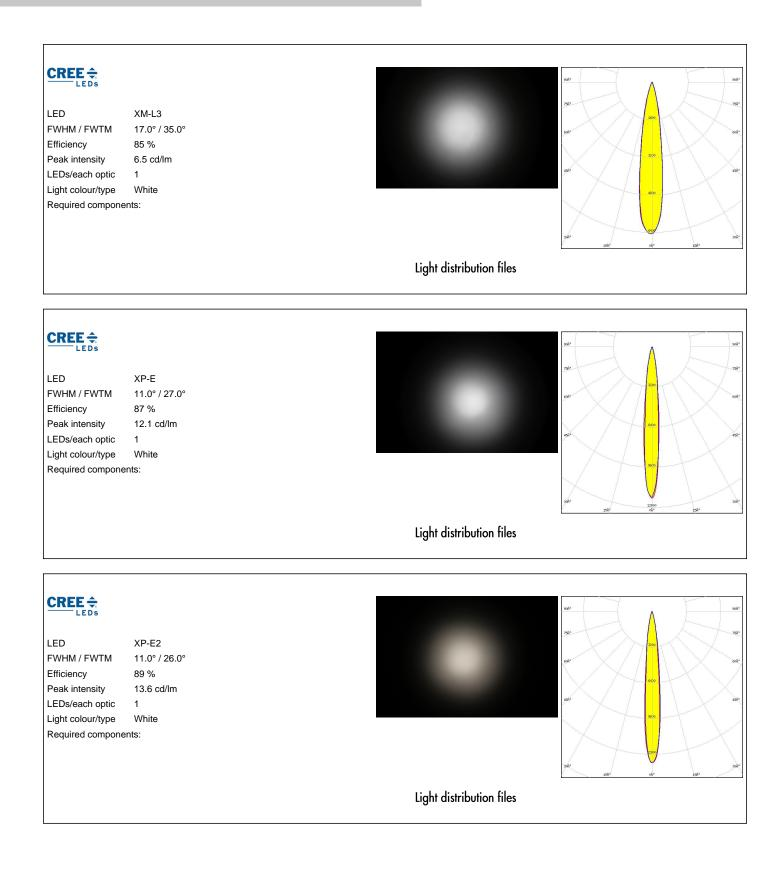




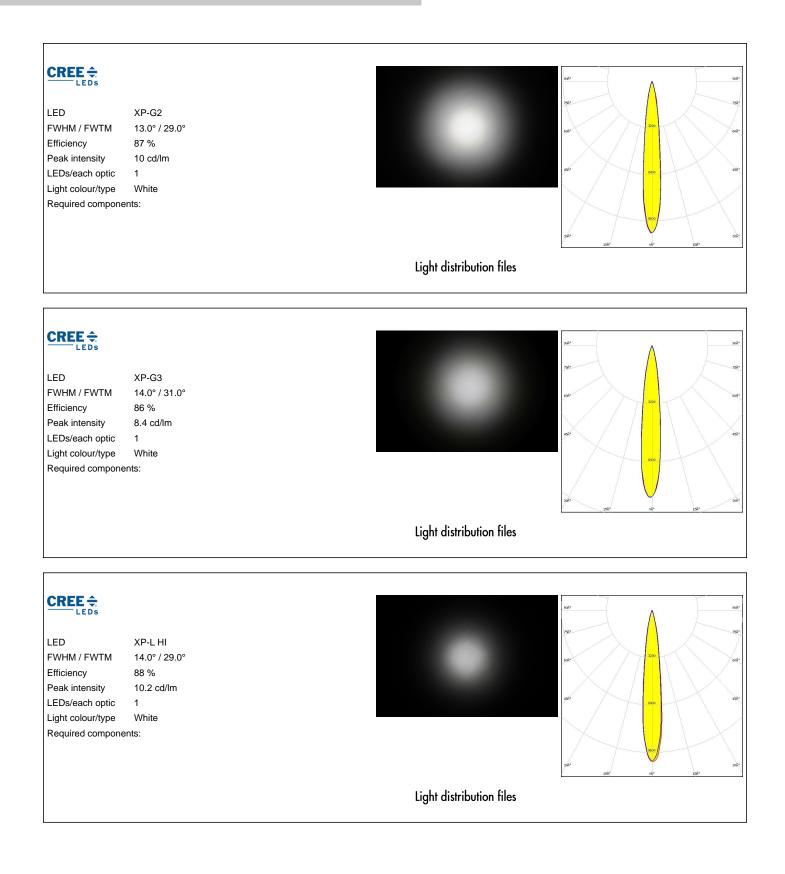




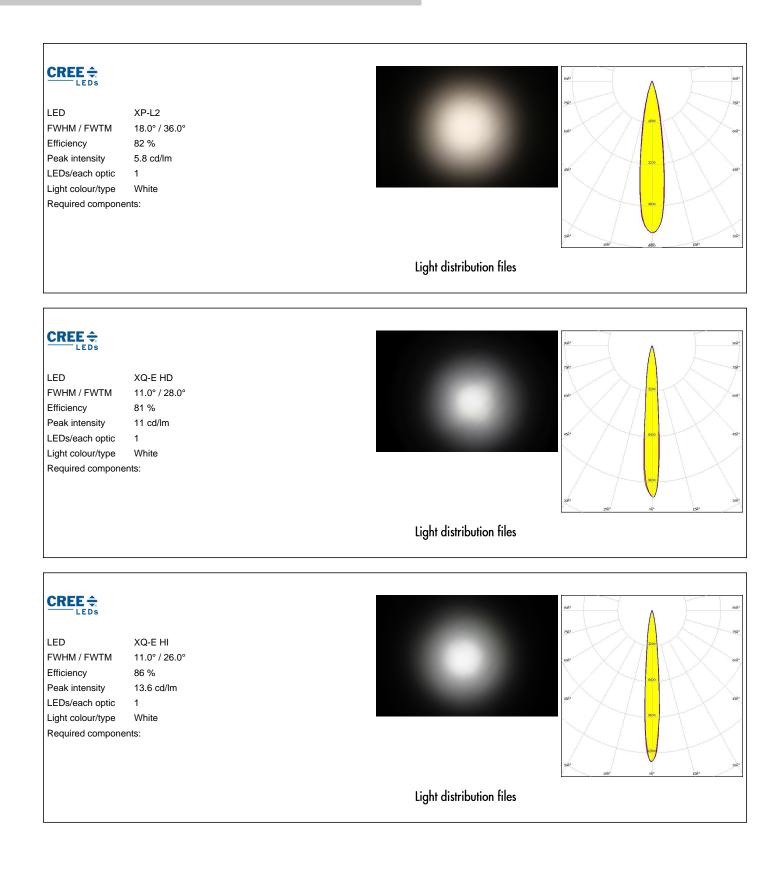






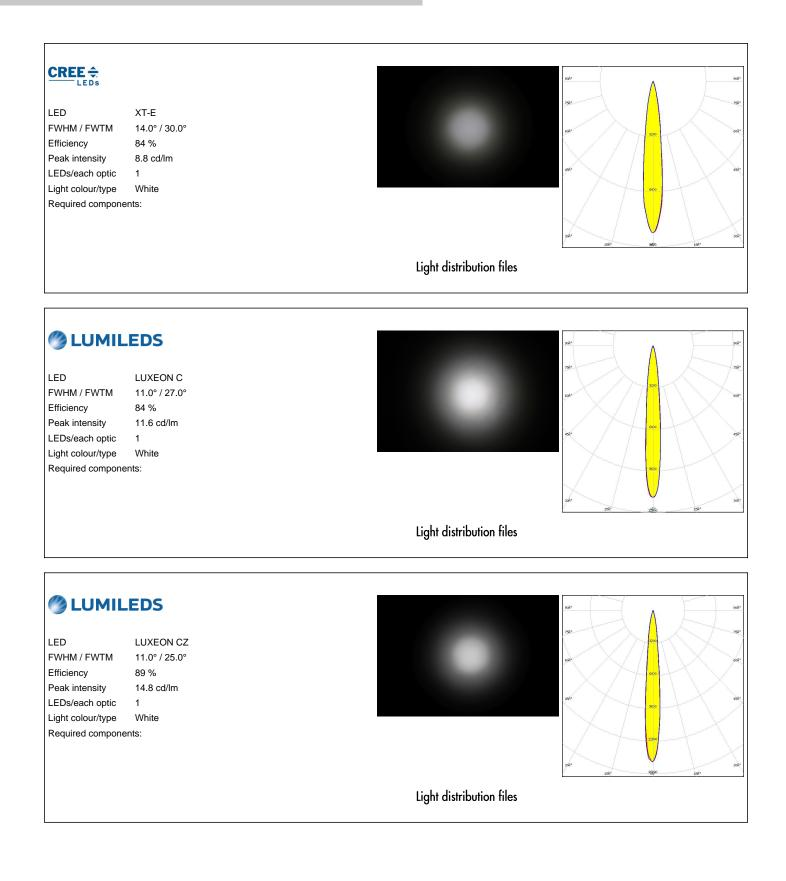




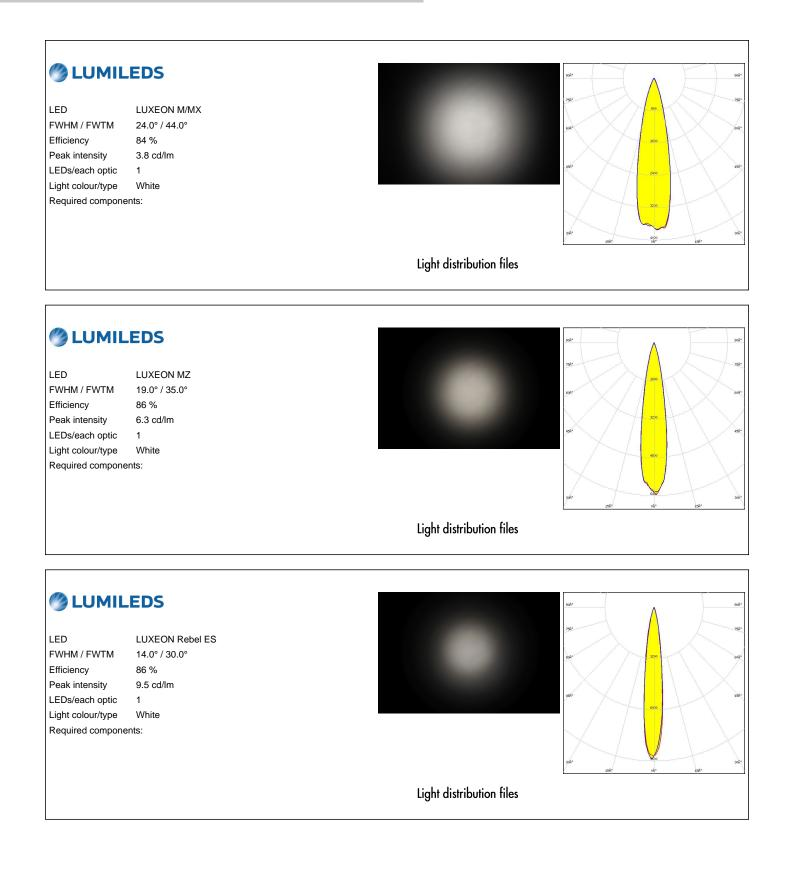


Last update: 24/01/2025Subject to change without prior noticePublished: 11/01/2019LEDiL is a registered trademark of LEDiL Oy in the European Union, USA, and certain other countries.7/29

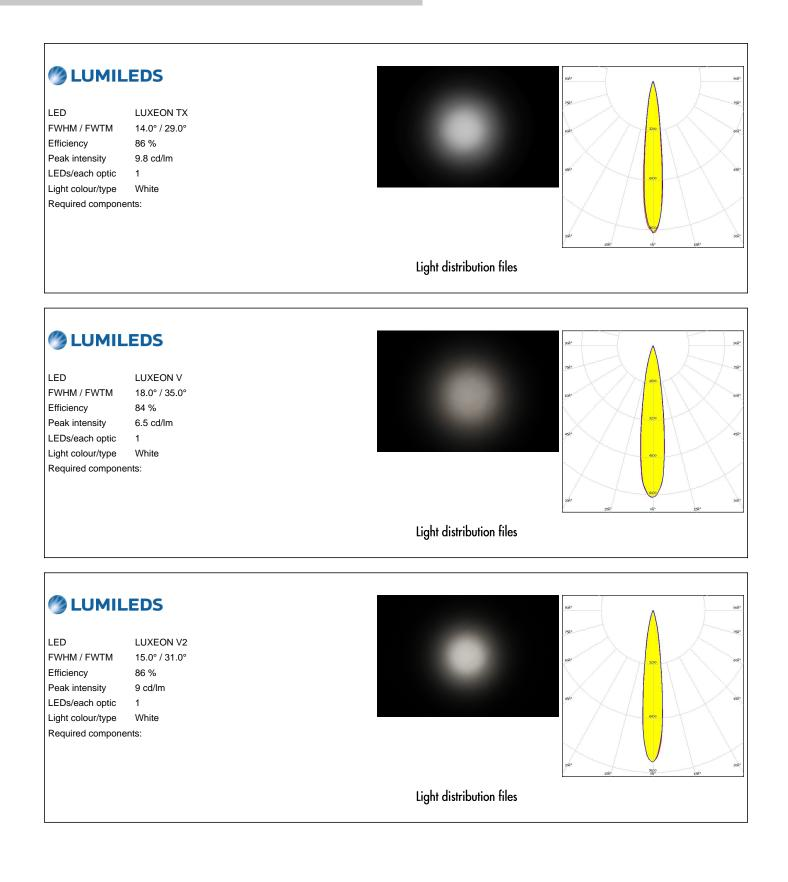




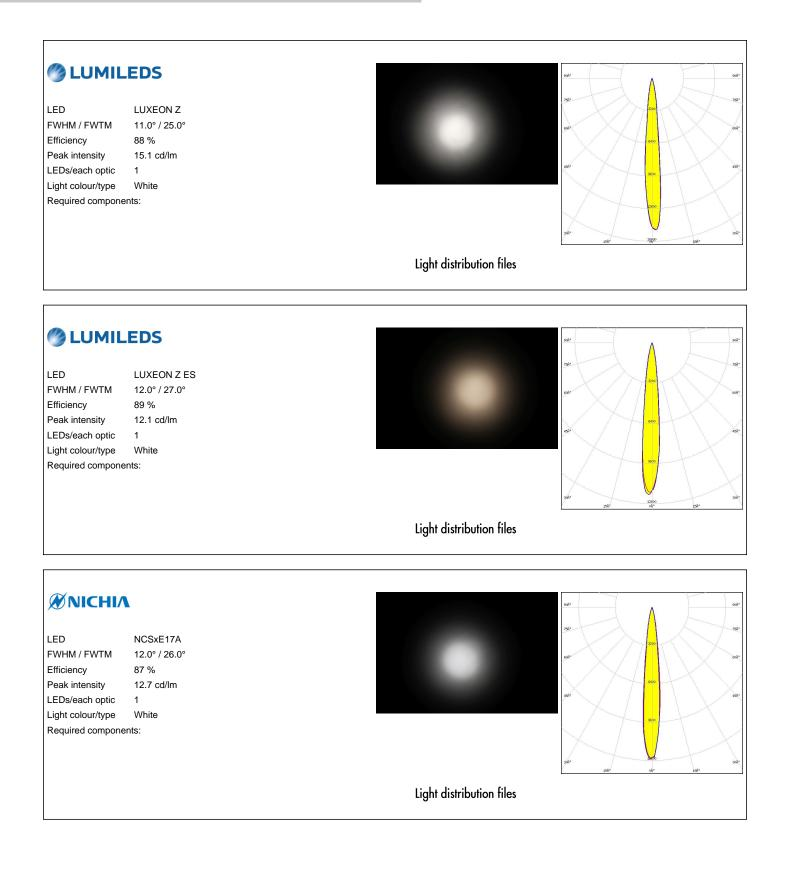




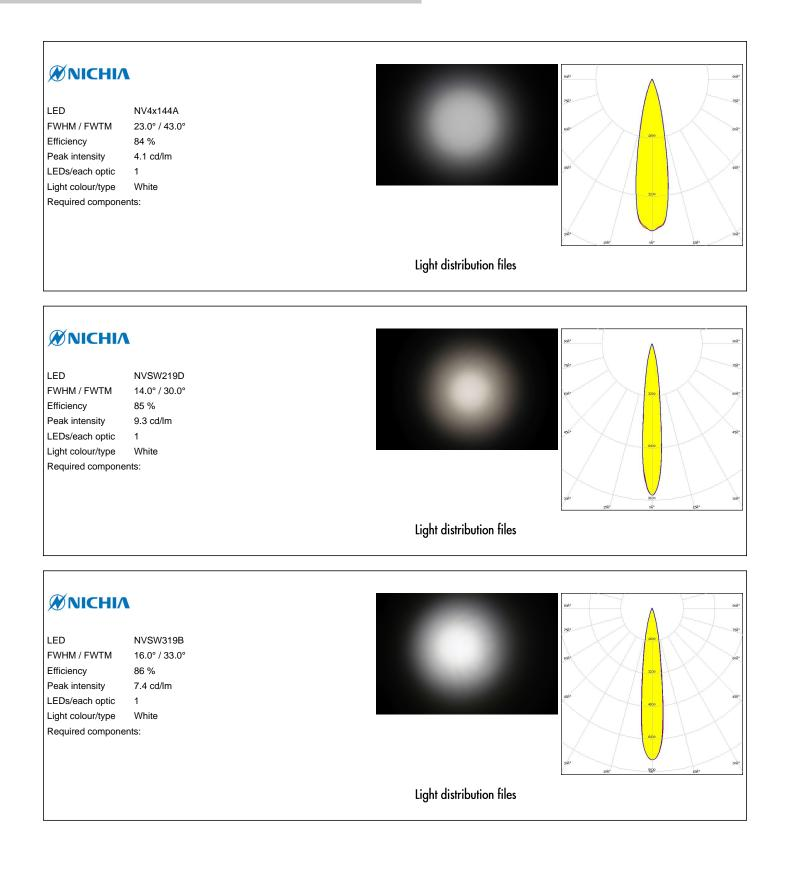




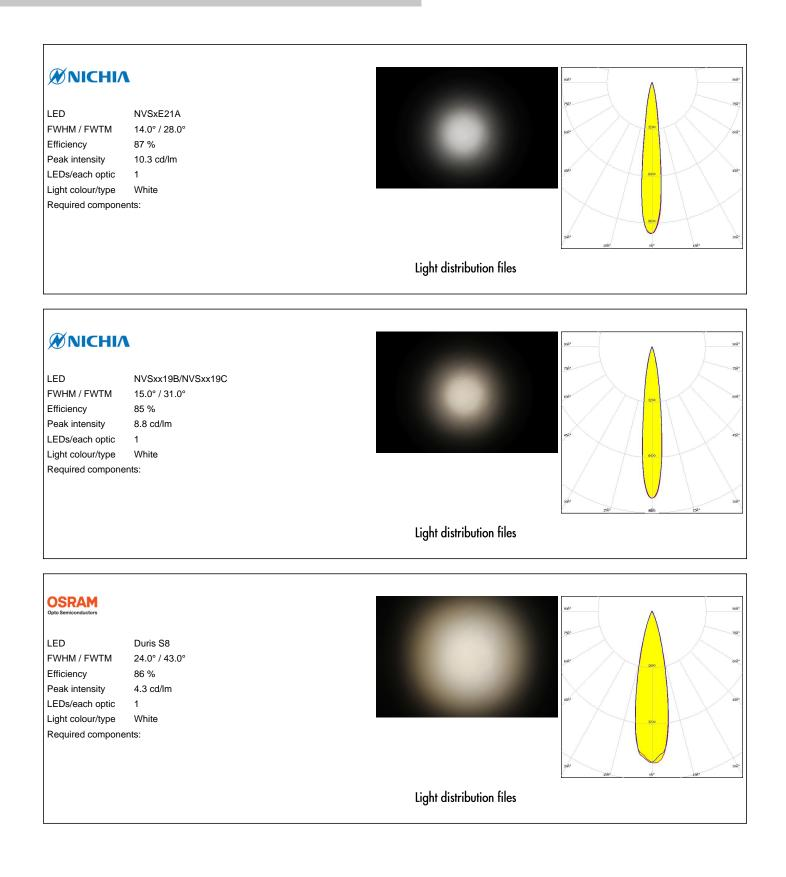









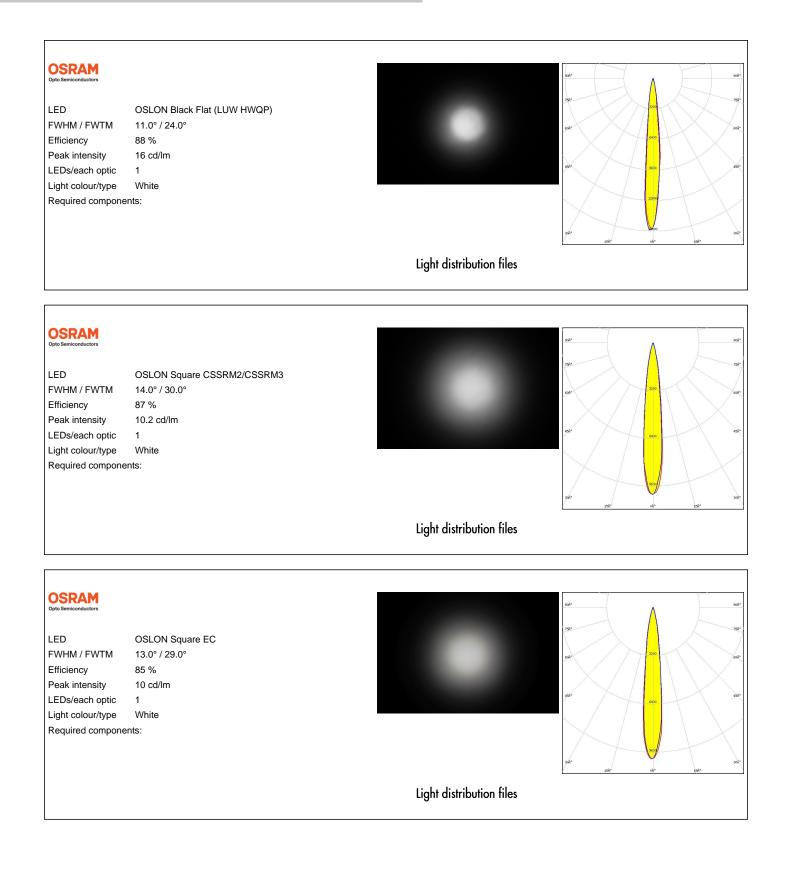




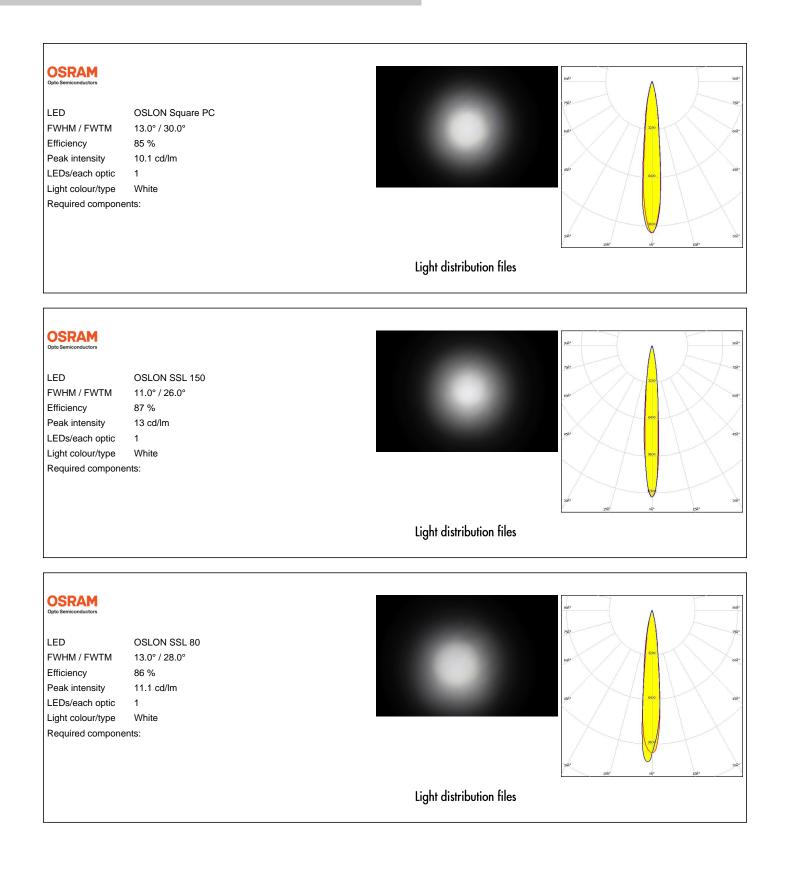
















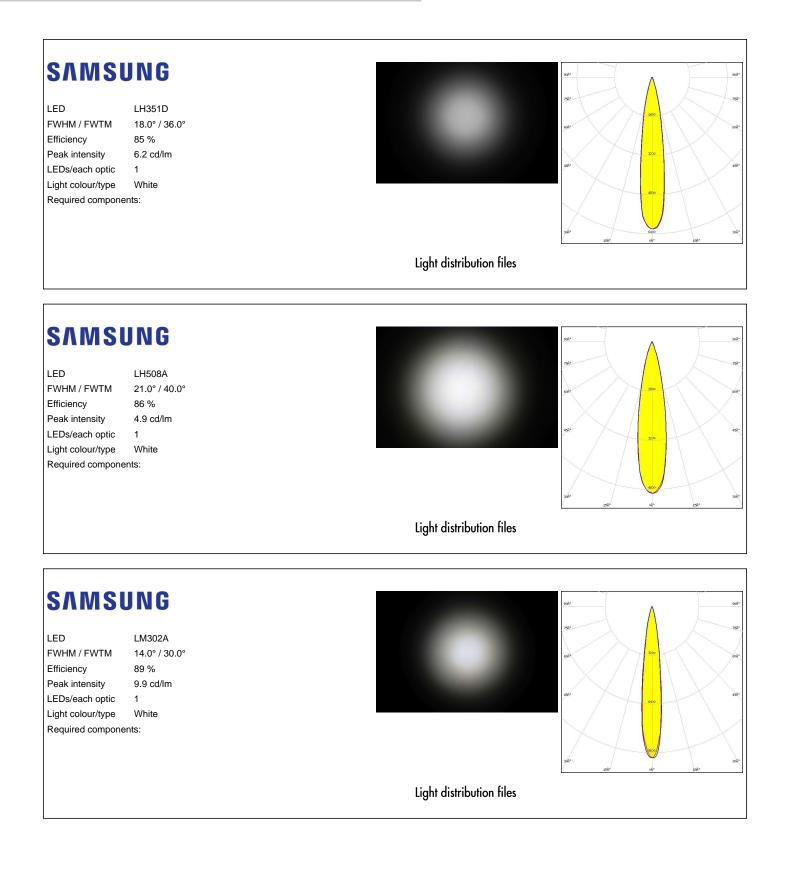


Last update: 24/01/2025Subject to change without prior noticePublished: 11/01/2019LEDiL is a registered trademark of LEDiL Oy in the European Union, USA, and certain other countries.17/29











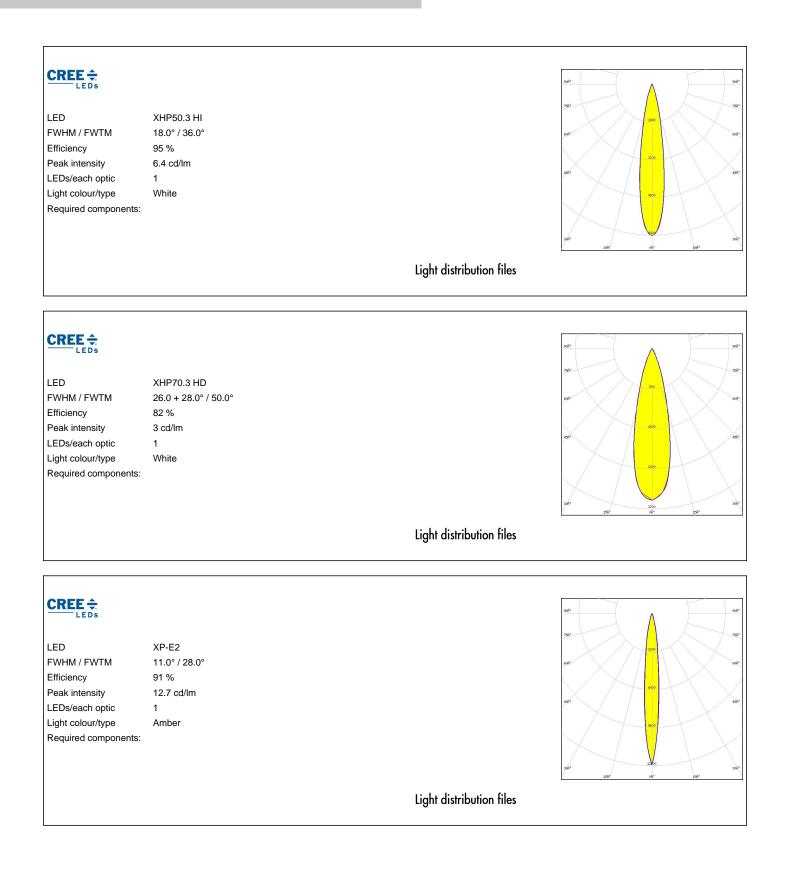




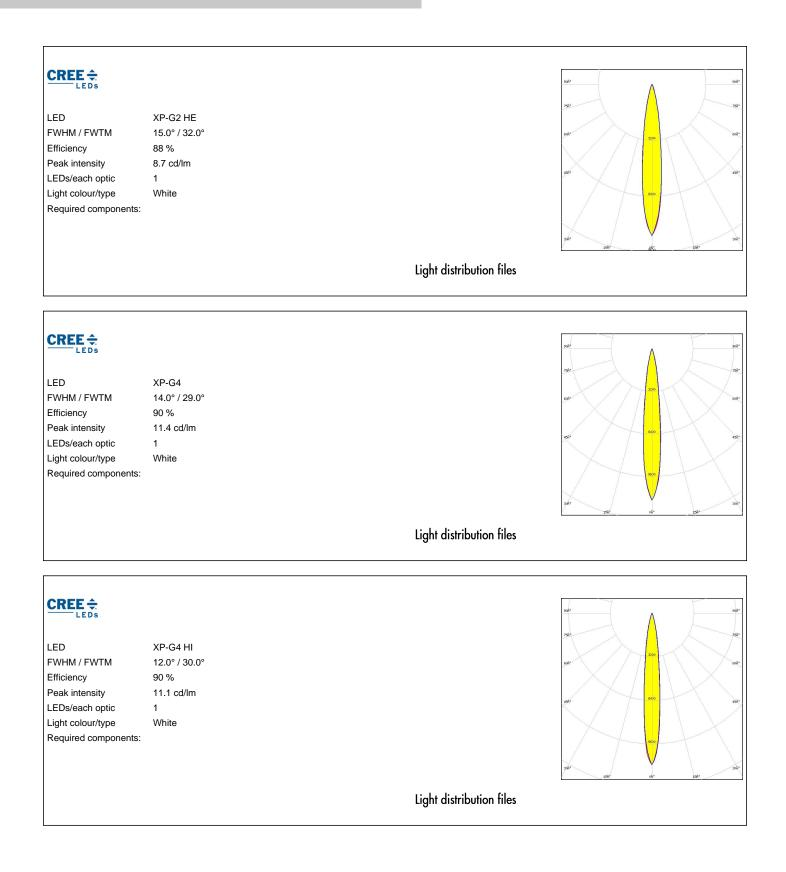













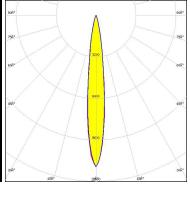


LUMILEDS 90Å I FD LUXEON 7070 FWHM / FWTM 26.0° / 51.0° Efficiency 94 % Peak intensity 3.2 cd/lm LEDs/each optic 1 Light colour/type White Required components: Light distribution files LUMILEDS LUXEON MZ I FD FWHM / FWTM 18.0° / 34.0° Efficiency 90 % 7.6 cd/lm Peak intensity LEDs/each optic 1 Light colour/type White Required components: Light distribution files SST-20 Gen1 LED FWHM / FWTM 14.0° / 28.0° Efficiency 91 % Peak intensity 11.7 cd/lm LEDs/each optic 1 Light colour/type White Required components: Light distribution files

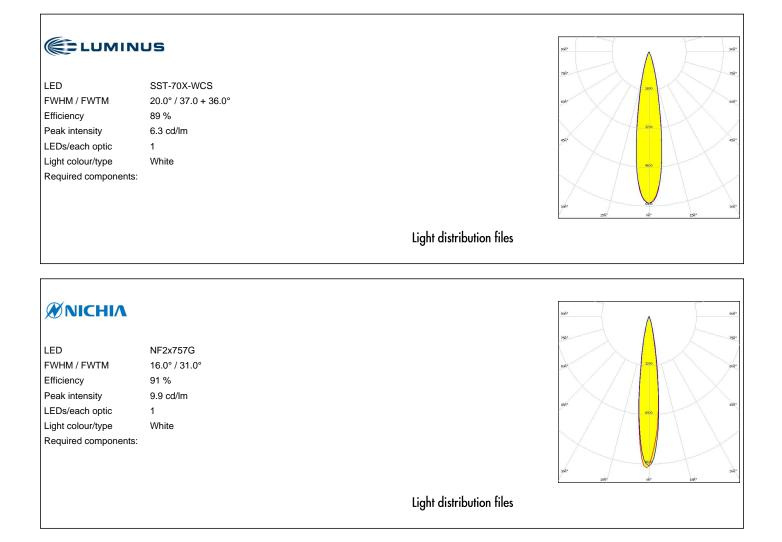


LED	SST-20 Gen2
FWHM / FWTM	13.0° / 28.0°
Efficiency	90 %
Peak intensity	11.7 cd/lm
LEDs/each optic	1
Light colour/type	White
Required components:	





Light distribution files





ΜΝΙCΗΙΛ I FD NFMW48xA FWHM / FWTM 21.0° / 40.0° Efficiency 89 % Peak intensity 5.5 cd/lm LEDs/each optic 1 Light colour/type White Required components: Light distribution files **Μ**ΝΙCΗΙΛ NV4WB35AM I FD FWHM / FWTM 18.0° / 34.0° Efficiency 89 % Peak intensity 7.2 cd/lm LEDs/each optic 1 Light colour/type White Required components: Light distribution files OSRAM Opto S OSCONIQ P 3737 (3W version) LED FWHM / FWTM 16.0° / 33.0° Efficiency 89 % Peak intensity 8.2 cd/lm LEDs/each optic 1 Light colour/type White Required components: Light distribution files



Destruction LED FWHM / FWTM Efficiency Peak intensity LEDs/each optic Light colour/type Required components:	OSLON Pure 1414 12.0° / 28.0° 92 % 13 cd/lm 1 White		56° 56° 56° 56° 56° 56° 56° 56°
		Light distribution files	
Corrections LED FWHM / FWTM Efficiency Peak intensity LEDs/each optic Light colour/type Required components:	OSLON Pure 1414 19.0 + 18.0° / 35.0 + 33.0° 89 % 7.4 cd/lm 4 RGBW	Light distribution files	56 ¹ 56 ¹ 5
SAMSUN LED FWHM / FWTM Efficiency Peak intensity LEDs/each optic Light colour/type Required components:	LH151B 22.0° / 38.0° 88 % 5.1 cd/lm 4 White	Light distribution files	994° 991° 796° 991° 696° 200 696° 200 696° 200 600° 600° 600° 600° 600° 600° 600° 6



SEOUL SEMICONDUCTOR		908*	*#000
LED FWHM / FWTM	Z5M3-E1 14.0° / 30.0°	200 Gate	00
Efficiency	89 %		$\wedge \wedge \times$
Peak intensity LEDs/each optic	10.6 cd/lm 1	est-	45%
Light colour/type	White		$ \land \land $
Required component	s:		
		Simulated free photometric data	200 • 156°
		Light distribution files	: <u> </u>



GENERAL INFORMATION:

NOTE: The typical beam angle will be changed by different color, chip size and chip position tolerance. The typical total beam angle is the full angle measured where the luminous intensity is half of the peak value.

MATERIALS:

As part of our continuous research and improvement processes, and to ensure the best possible quality and availability of our products, LEDiL reserves the right to change material grades without notice.

PRODUCT DATA USER AGREEMENT AND DISCLAIMER:

The measured data in the provided downloadable LEDiL Product Datasheets and Mechanical 2D-Drawings is rounded and provided as reference for planning. LEDiL Oy's optical specifications have been verified by conducting performance testing of the products in accordance with the company's quality system. The reported data are averaged results of multiple measurements with typical variation. LEDiL Oy reserves the right to without prior notification make changes and improvements to its products.

LEDiL Oy assumes neither warranty, nor guarantee nor any other liability of any kind for the contents and correctness of the provided data. The provided data has been generated with highest diligence but the provided data may in reality not represent the complete possible variation range of all intrinsic parameters. Therefore, in certain cases a deviation from the provided data could occur.

LEDiL Oy reserves the right to undertake technical changes of its products without further notification which could lead to changes in the provided data. LEDiL Oy assumes no liability of any kind for the possible deviation from any provided data or any other damage resulting from the usage of the provided data.

The user agrees to this disclaimer and user agreement with the download or usage of the provided files.

LEDiL Oy

Joensuunkatu 7 FI-24240 SALO Finland

LEDiL Inc. 228 West Page Street Suite D Sycamore IL 60178

USA

Ledil Optics Technology (Shenzhen) Co., Ltd. # 405 , Block B Casic Motor Building Shenzhen 518057 P.R.CHINA

Local sales and technical support www.ledil.com/ where_to_buy

Shipping locations Poznan, Poland Hong Kong, China

Distribution Partners www.ledil.com/ where_to_buy